

Benelux Section

Section Vitality

Claude Oestges

Elections were held at the end of 2020, using the following procedure: after notification of the section members, a minimum of two weeks days was allowed for additional nominations by petition (till December 31, 2020). After that time period, elections were to be held in case of multiple candidates for board role, otherwise the proposed board would be elected. There was no alternative proposed candidates, hence the following board was elected:

- Chair: Claude Oestges (UCLouvain)
- Vice Chair: Alex Yarovyi (TU Delft)
- Secretary: Francois Rottenberg (UCLouvain)
- Treasurer: Valentijn De Smedt (KU Leuven)

The new Vice-Chair will become the next Section Chair at the end of 2022.

Section ExCom meetings were held two times per year (in 2020: May 20 and November 18, via WebEx). It was however agreed that meetings should be scheduled three times per year, roughly in February, May and October/November. Two of these could be online and one could be live. The first meeting in 2021 took place on February 23.

The IEEE Benelux Section is traditionally doing very well in retaining members as well recruit new members. The new members recruitment is mainly done via the student branches. Actively involve and engage students in IEEE activities is working well. We stimulate these activities via the Section. Note however that a significant number of activities were cancelled or postponed because of the current sanitary crisis.

Students

In the Benelux we are addressing the future IEEE members in the Student Branches at the various Universities. This used to work quite efficiently, but was hampered by the sanitary crisis. Four branches are active for now: KU Leuven, Ghent, UCLouvain and Eindhoven. Some others are inactive: Twente, Delft, Antwerpen, Liège. Among all active student branches, only UCLouvain and TU Eindhoven managed to successfully organize a significant numbers of online activities. All active branches reported that the current situation makes it very hard to recruit new members.

The Section is supporting the Student Branches financially and content wise as well. Students in the Benelux Section are very active in the IEEE paper contest. Recently, one Benelux student won the R8 IEEE student paper contest 2021 (SPC2021).

Affinity Groups and Chapters

The vitality in the Affinity Groups and Chapters is related to the number and quality of the activities: between November 2019 and November 2020, 44 events took place. However, larger physical events were mostly postponed. Some transition to online events is taking place. Stimulating to organize local activities like conferences, network opportunities, cross-chapter activities etc, is one of the actions of the Section. Chapters and affinity groups were also encouraged by the Section to see the current crisis as an opportunity as well, moving to more online events. In our ExCOMs, we invite the Chapters explicitly, let them present their activities and help them wherever we can. Of course, some Chapters are more vibrant than others, but in general we are very pleased with the local activities in the Benelux.

Industry

There are a couple of things we do in the Section to increase industry participation in the IEEE activities. For a start, we try to find industry partners in the Section board. We also motivate Chapters to do the same. Some Chapters in the Section are even run by volunteers from industry. Most actions were however slowed down due to covid-19.

Activities since the last report

Most large activities were postponed (see planned activities).

Planned activities

The next general assembly of the IEEE Benelux section will be organized online on May 19 from 3pm to 6pm. There will be presentations of recently appointed fellows of the Benelux section.

How Region 8 can be of help to your Section, members, and activities

No particular challenge, beyond those associated with the current crisis.

Any other issues of interest

None.



IEEE Benelux ExCom

WebEx, 23 February 2021

Membership Development



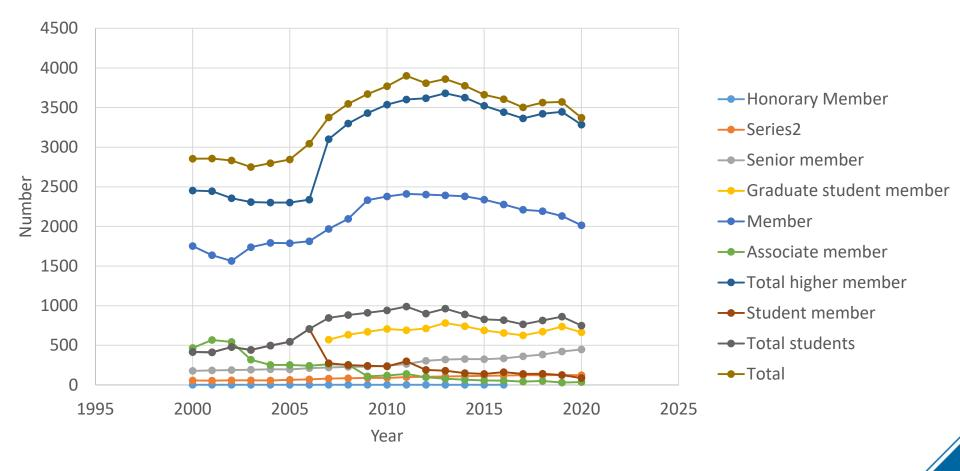
January Membership Data

	2020	2021	Y-Y
AM	31	36	5
F	90	88	-2
GSM	784	697	-87
н	1	1	0
LF	35	39	4
LM	114	123	9
LS	44	46	2
Μ	2025	1904	-121
SM	377	399	22
StM	127	92	-35
TOTAAL:	3628	3425	-203



Membership Evolution

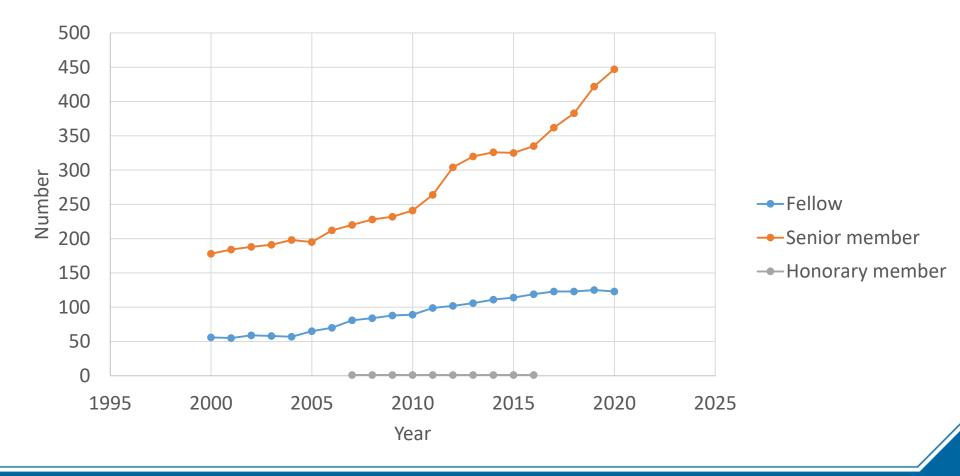
31 December Data





Fellows, Senior and Honorary Members

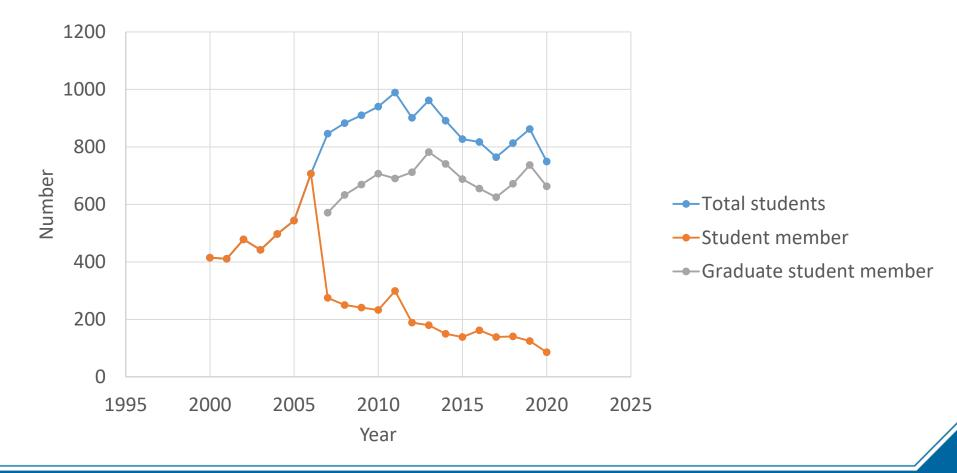
31 December Data





Student Members

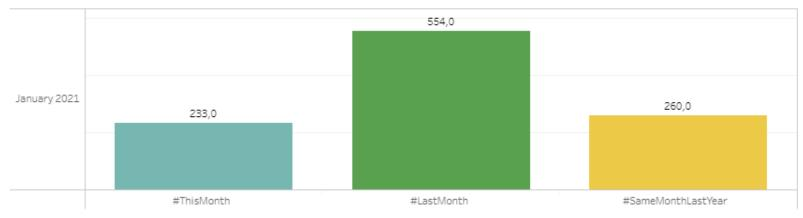
31 December Data





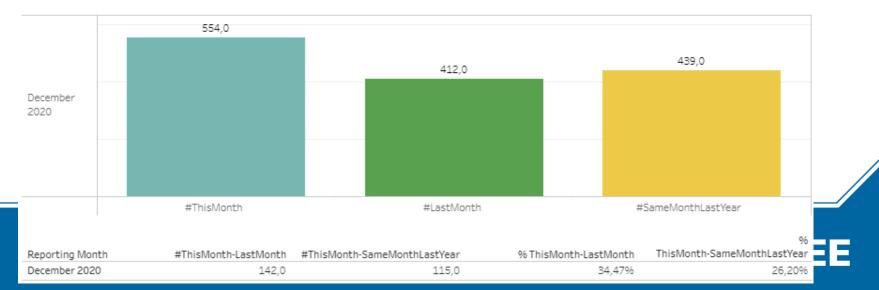
Renewals

January 2021



Reporting

Month	#ThisMonth-LastMonth	#ThisMonth-SameMonthLastYear	% ThisMonth-LastMonth	% ThisMonth-SameMonthLastYear
January 2021	-321,0	-27,0	-57,94%	-10,38%



6

Conclusions

- Membership is decreasing again (Covid 19?)
 - Benelux 5.60 % (nov 2020: 6.25 %)
 - IEEE 4.41% (nov 2020: 6.91%)
- Students strongly affected
- Increase in Higher Grade 'non-normal'





Membership data Nov. 2020

Membership Development



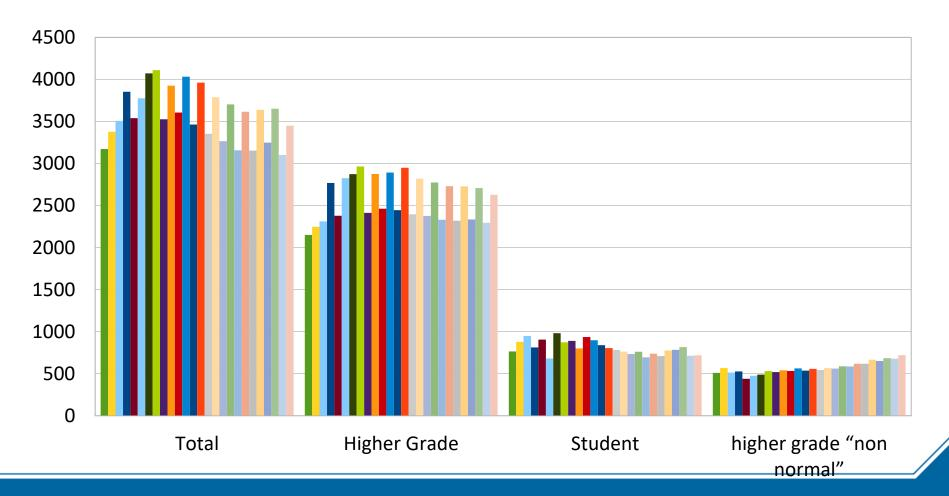
Current Membership

	mei, 2019	nov, 2019	mei, 2020	nov, 2020	Y-over-Y
Associate Member	28	33	31	37	4
Affiliate	129	126	95	102	-24
Fellow	96	88	90	84	-4
Honorary Member	1	1	1	1	0
Life Fellow	31	36	32	39	3
Life Member	105	114	110	119	5
Life Senior	42	44	42	47	3
Senior Member	348	370	373	395	25
Member	1684	2022	1615	1906	-116
Student	131	122	84	85	-37
Graduate Student Member	653	695	629	634	-61
Total:	3248	3651	3102	3449	-202 (-5.53 %)



Membership Comparison

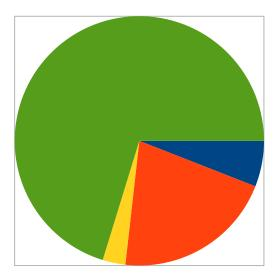
Member and Student Membership





Membership Evolution

	May '20	Nov '20
Total	-4,50%	-5,53%
Higher Grade	-1,76%	-2,95%
Student	-9,06%	-12,00%
Higher Grade 'non normal'	4,30%	5,25%



Life members

Graduate and normal student members

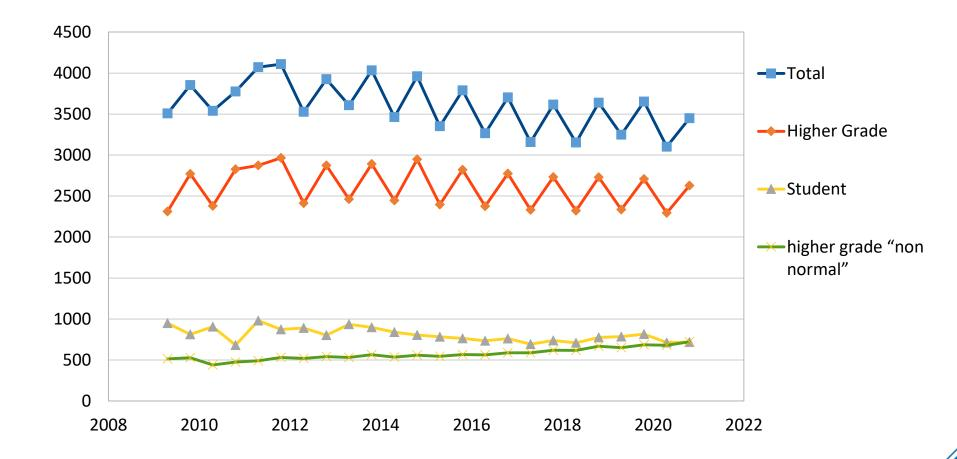
Affiliate members

Others



	Nov '19	May '20	Nov '20
Life members	194	184	205
Graduate and student	817	713	719
Affiliate members	126	95	102
Others	2514	2110	2423

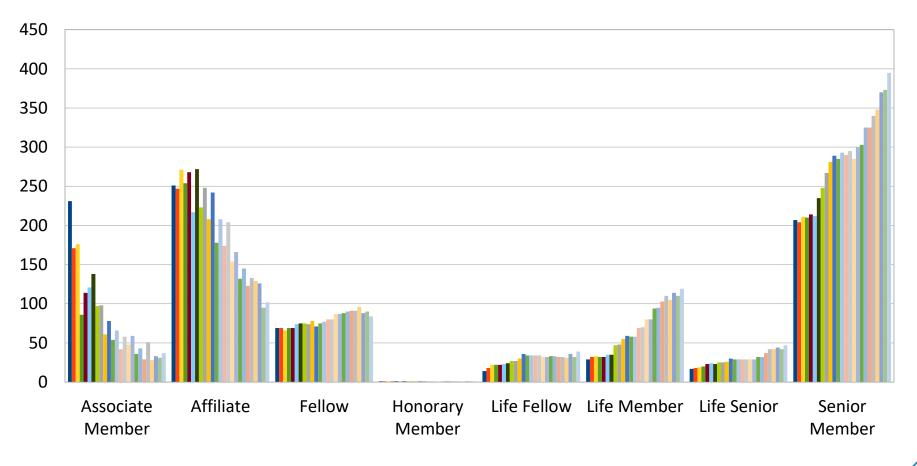
Evolution over Years





Evolution of Higher Grade

Non-normal members



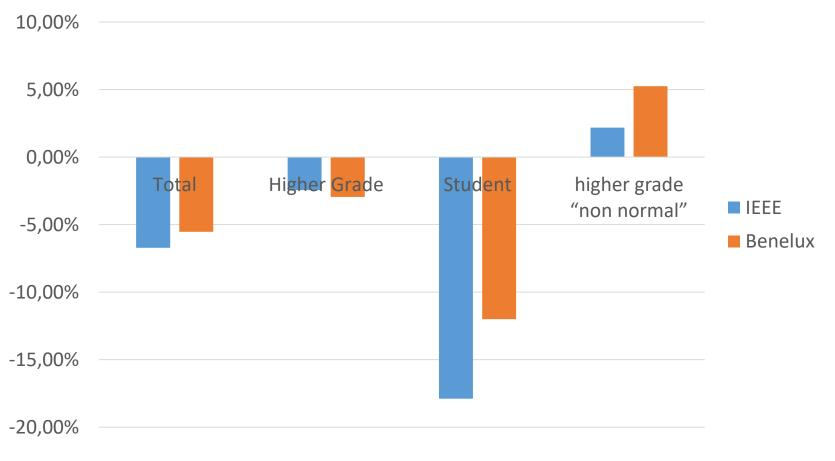


Membership Evolution 2019-2020



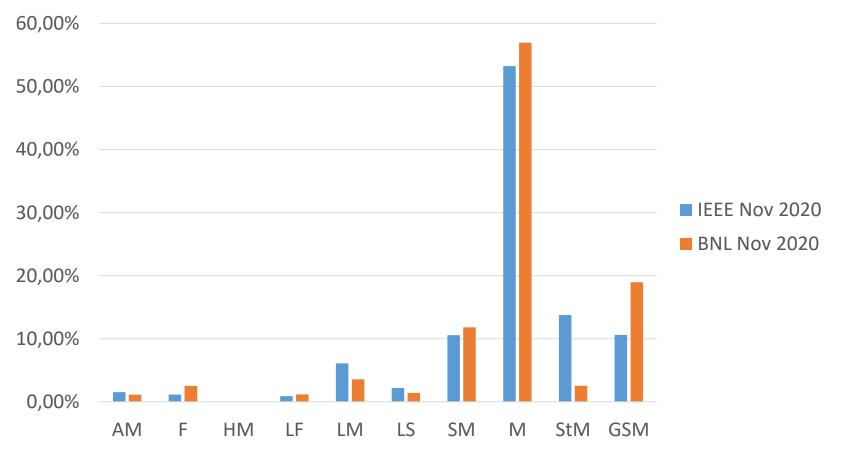


Membership Evolution 2019-2020



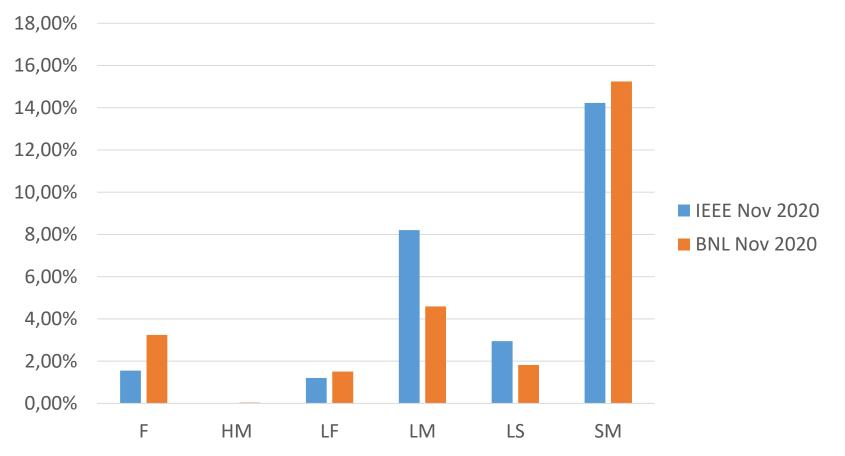


Membership Distribution



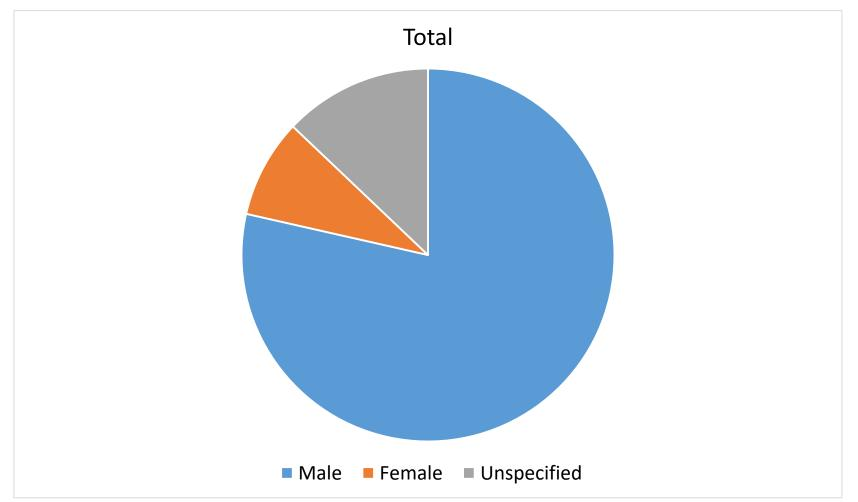


Membership Distribution (non-student)

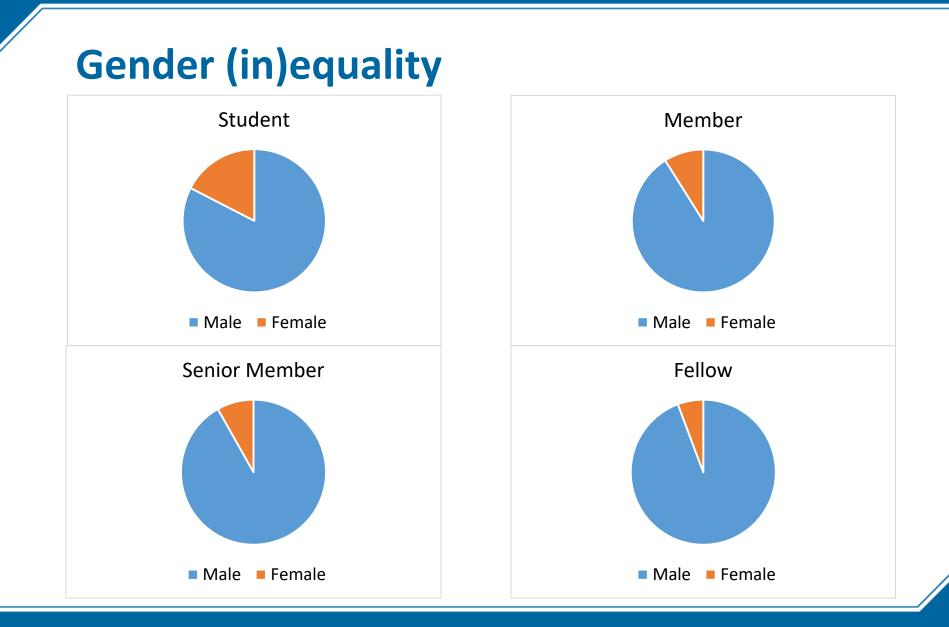




Gender (in)equality









Conclusions

- Membership is decreasing again (Covid 19?)
 - Benelux 5.53 % (last time: 4.50 %)
 - IEEE 6.71% (last time: 8.37%)
- Increase in Higher Grade 'non-normal'

